

# APPLICATION TUTORIAL KA171 ERASMUS+ NOT ASSCIATED THIRD COUNTRIES

STAFF MOBILITY FOR TEACHING (STA) AND TRAINING (STT) AT THE UNIVERSITY OF SZCZECIN

FORMAL PROCEDURES OF APPLYING FOR A STAFF MOBILITY AT THE UNIVERSITY OF SZCZECIN

**ACCESS TO THE APPLICATION SYSTEM** 



#### Please, make sure that you are choosing the right type of the mobility!

- ➤ EU countries, North Macedonia, Serbia, Turkey, Norway, Iceland, Liechtenstein ➤ KA131
- ➤ other countries not mentioned above ➤ KA107/171

#### Faculty of Economics, Finance and Management

- Staff Mobility for Teaching STA KA131
- Staff Mobility for Training STT KA131
- Staff Mobility for Teaching STA KA107
- Staff Mobility for Training STT KA107
- Staff Mobility for Teaching STA KA171
- Staff Mobility for Training STT KA171

## Applicant manuals

21 Jul 2022

Please, check the left-hand side menu for information about the application rules and tutorials for applicants from programme and partner countries.

Read more...

### Saving data

27 Apr 2022

We strongly advise that you make a copy of the important data (like your STA/STT programme details) you put in the system elsewhere e.g. on

Read more...

Please, choose a type (STA or STT) of KA171 mobility from the relevant faculty

archive



# KA107\_171 STT

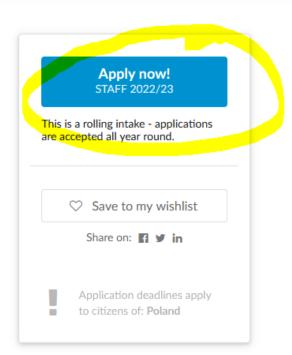


Faculty of Economics, Finance and Management 🗹

Study location Poland, Szczecin

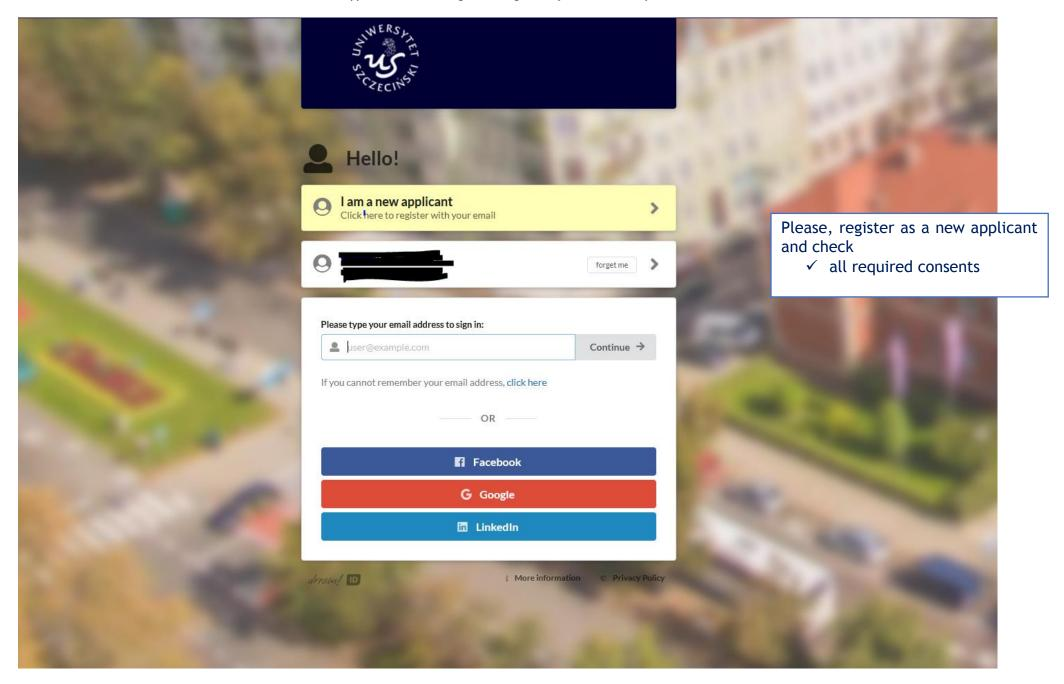
Type Erasmus, 5 days

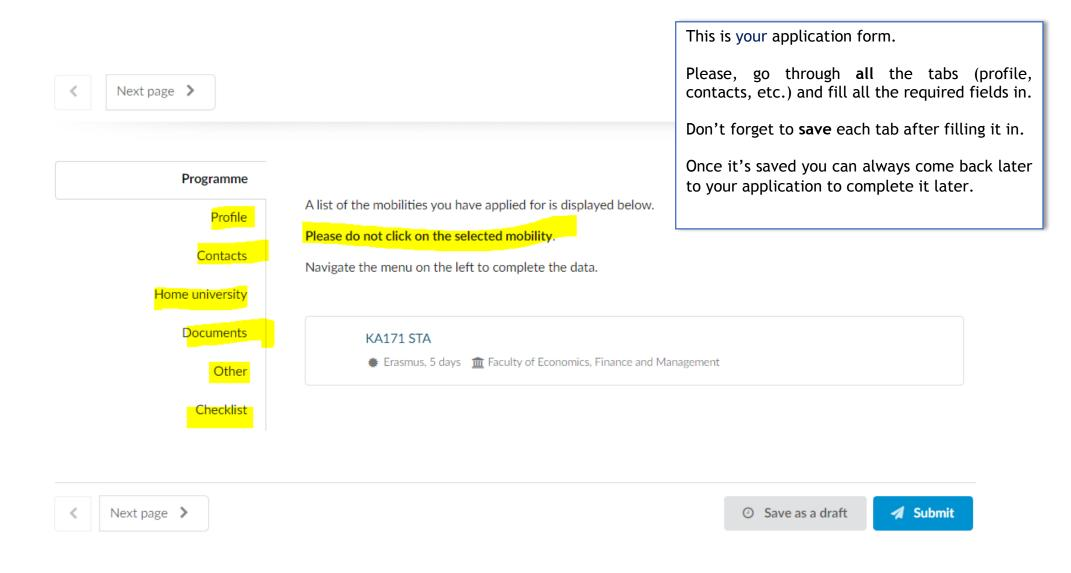
Language requirements English

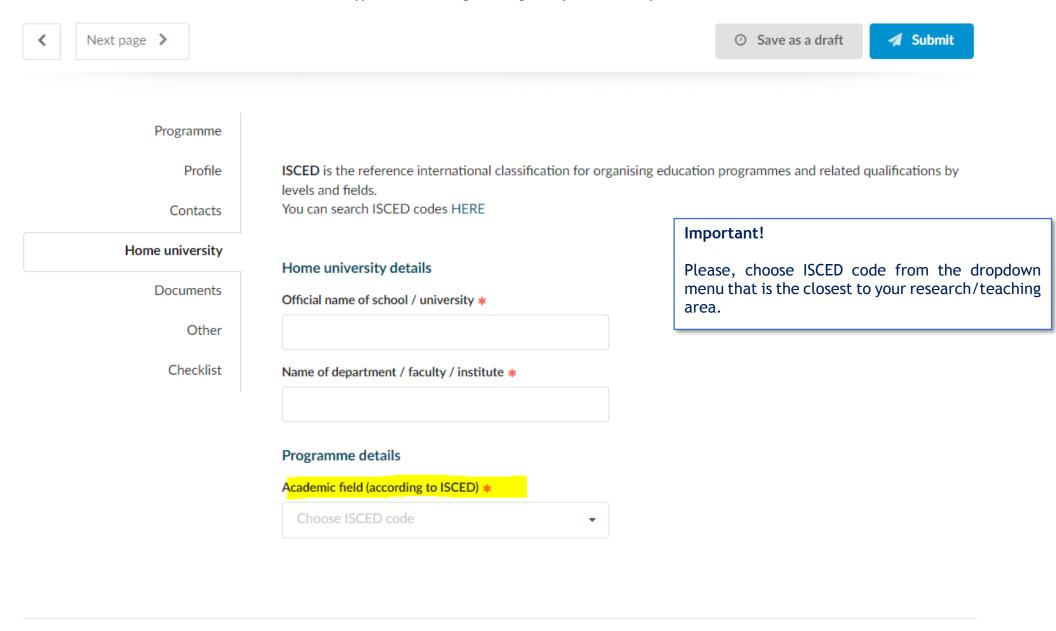


Apply for a selected mobility

Erasmus+ KA171: Application for teaching or training mobility at the University of Szczecin - tutorial for staff



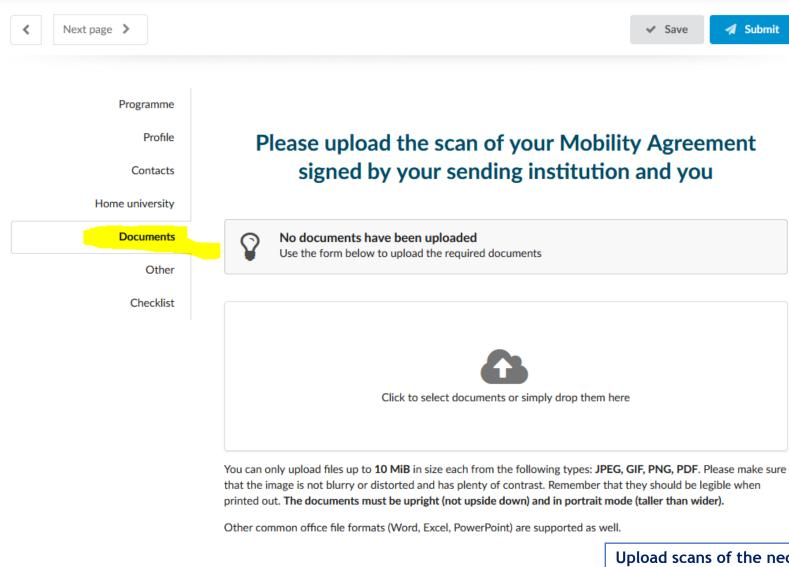




Save as a draft

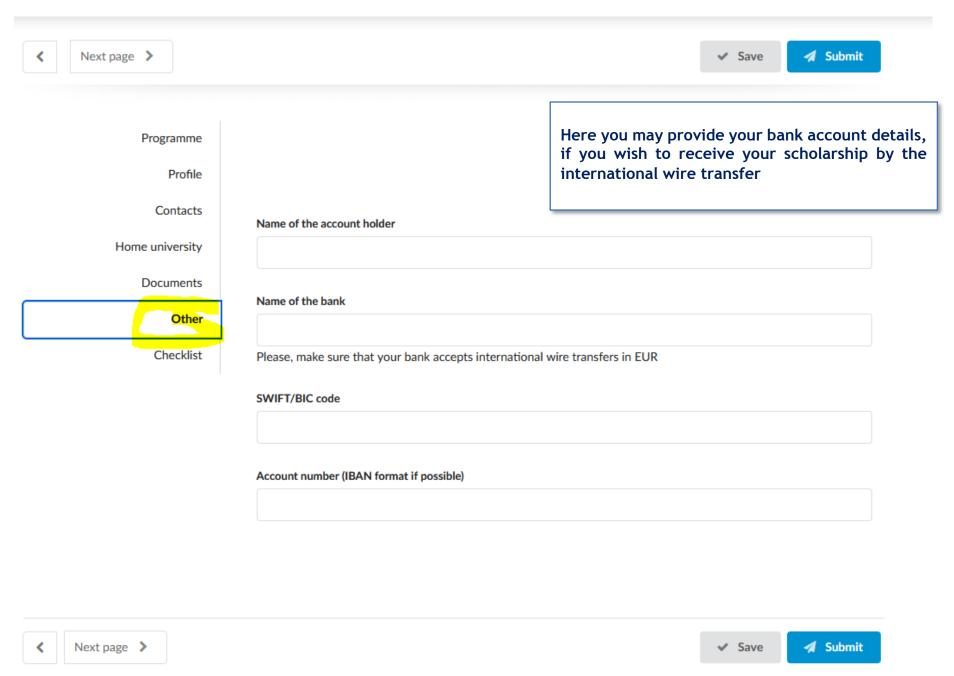
Submit

Next page >



## Upload scans of the necessary documents here:

- Your Mobility Programme signed by you and your university;
- Scan of your passport, if you need a visa



#### STAFF-INCOMING



# Congratulations!

Your application has been submitted.

Please note that this is not the end of the application process. Please pay close attention to further information and feedback from the institution you applied to.

Save and submit your application after filling it in.

You will receive notification about the next steps soon.